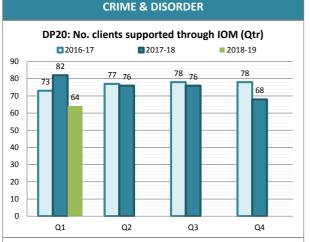
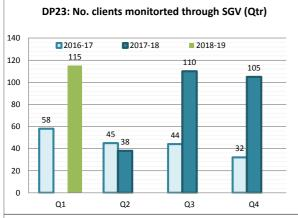
Appendix 1: Quarter 1 2018/19 Demand Pressure Dashboard

Taken to Crime and Disorder Overview Scrutiny sub-committee



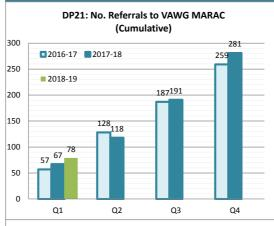
The number of offenders being managed through the Integrated Offender Management is 64 at the end of Q1 2018/19. The intended maximum capacity of the scheme is 80, however lower numbers mean increased time can be spent on each individual.

CRIME & DISORDER

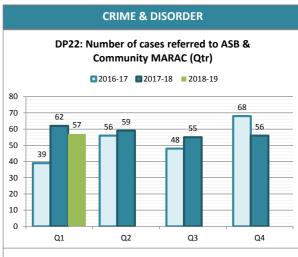


While this appears to be a large increase it represents a different way of working to previous years so is not directly comparable. Recruitment of a dedicated gangs analyst in Q3 2017/18 means that since then, a greater number of people potentially involved in group violence have been identified.

CRIME & DISORDER



The total number of cases of violence against women and girls referred to the Multi-Agency Risk Assessment Conference (MARAC) for intervention and risk management (Community Safety Caseload Data, Cumulative Reporting, Bigger is Better).



The total number of cases which were referred to Havering ASB Panel and Community MARAC meeting (SGV Panel Caseload Data, Quarter Reporting, Demand Pressure)